







QLD Open
Division 2

Box 1

			1.	2.	3.	4.	5.	6.
CL		1. PALMER Dylan		11-8, 12-10, 12-10	11-8, 11-3, 10-12 11-4	8-11, 9-11, 11-6 11-8, 6-11	11-7, 10-12, 5-11 9-11	11-7, 12-14, 11-6 10-12, 12-10
UOQ		2. GUILBERT Andrew	8-11, 10-12, 10-12		6-11, 9-11, 11-5 11-6, 11-5	11-13, 8-11, 9-11	6-11, 11-9, 6-11 5-11	15-13, 11-5, 11-8
WSC		3. HOBSON Michael	8-11, 3-11, 12-10 4-11	11-6, 11-9, 5-11 6-11, 5-11		6-11, 8-11, 7-11	7-11, 9-11, 8-11	12-10, 5-11, 5-11 3-11
WSC		4. CAMPBELL Doug	11-8, 11-9, 6-11 8-11, 11-6	13-11, 11-8, 11-9	11-6, 11-8, 11-7		8-11, 4-11, 8-11	11-4, 9-11, 11-8 13-11
WSC		5. BUSHELL-O'CONNOR Gianluca	7-11, 12-10, 11-5 11-9	11-6, 9-11, 11-6 11-5	11-7, 11-9, 11-8	11-8, 11-4, 11-8		7-11, 11-2, 11-3 11-8
SSCAU		6. ROBERTS Morgan	7-11, 14-12, 6-11 12-10, 10-12	13-15, 5-11, 8-11	10-12, 11-5, 11-5 11-3	4-11, 11-9, 8-11 11-13	11-7, 2-11, 3-11 8-11	

Standings	Points	Wins	Losses	Games	Game Pts
1. Gianluca BUSHELL-O'CONNOR	10	5	0	15 - 3 (83.33%)	189 - 131 (59.06%)
2. Doug CAMPBELL	8	4	1	12 - 6 (66.67%)	179 - 161 (52.65%)
3. Dylan PALMER	6	3	2	12 - 9 (57.14%)	214 - 192 (52.71%)
4. Andrew GUILBERT	4	2	3	7 - 11 (38.89%)	169 - 176 (48.99%)
5. Morgan ROBERTS	2	1	4	7 - 13 (35%)	176 - 202 (46.56%)
6. Michael HOBSON	0	0	5	4 - 15 (21.05%)	135 - 200 (40.3%)